# **Country: Palau**

# Part 1: Recent climate

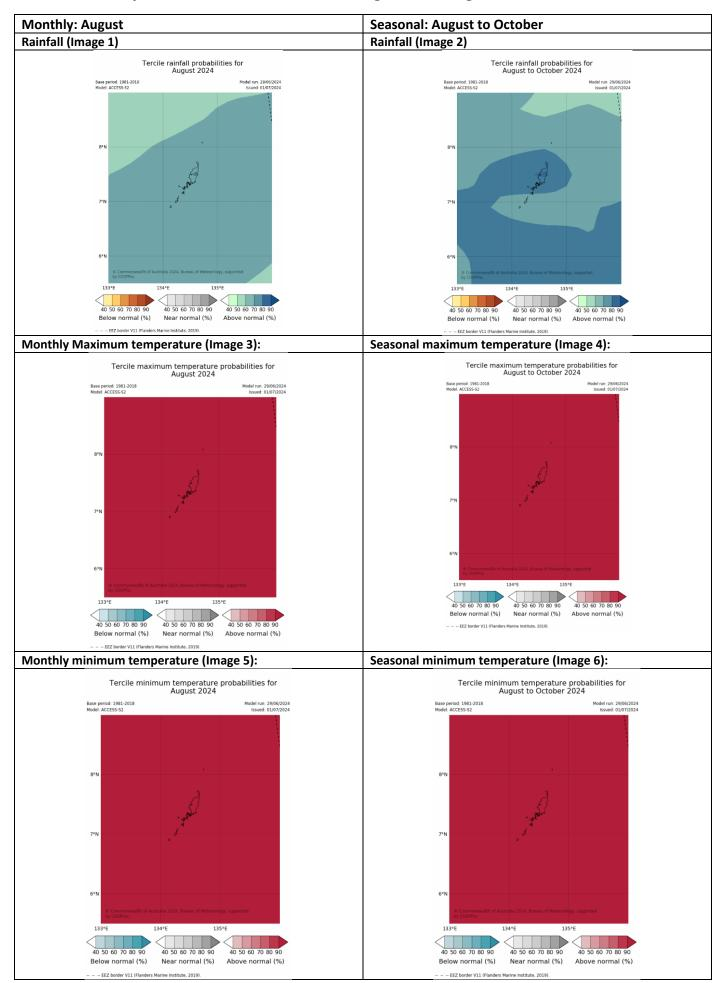
# TABLE 1: Monthly Rainfall

Station (include data period)	Apr-2024	May-2024	Jun-2024				
	-		Total (mm)	33%tile	67%tile	Median	Rank
	Total (mm)	Total (mm)	Rainfall (mm)				
Koror (1951-2024)	252.5	203.5	400.6	341.6	449.2	403.5	37/73

# TABLE 2: Three-month Total Rainfall for April to June 2024

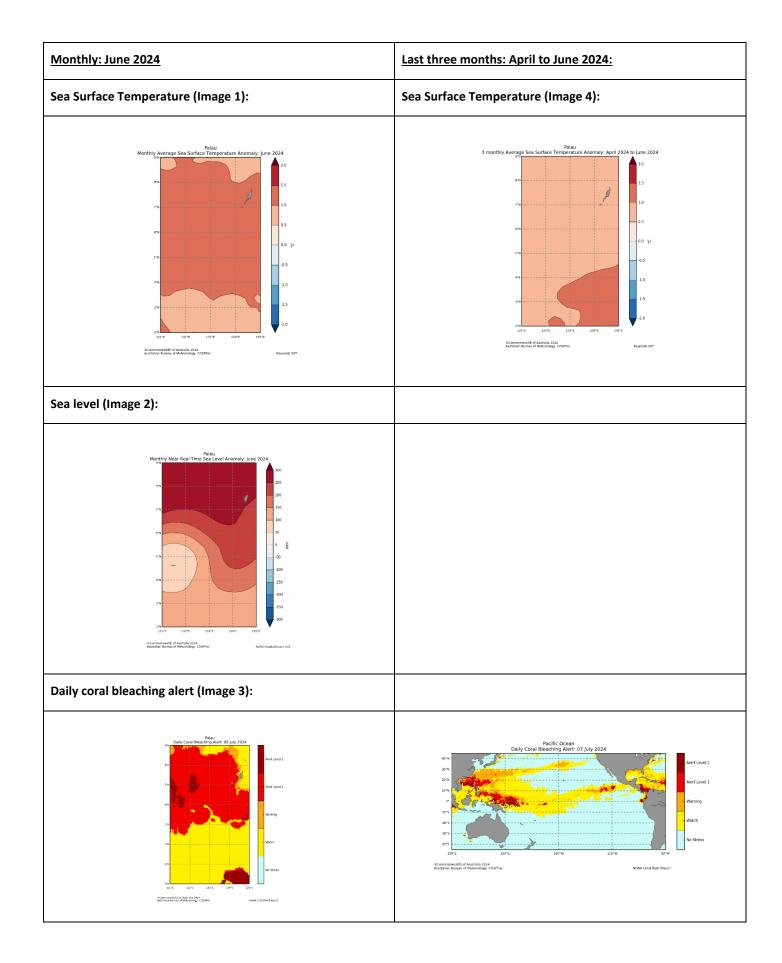
Station	Three-month Total		33%tile 67%tile		Median	Rank	
	Rainfall (mm)						
Koror (1951-2024)	856.6	Below normal	879.6	1029.6	953.9	21/73	

### Part 1i. Monthly and Seasonal Outlooks for August and August to October 2024

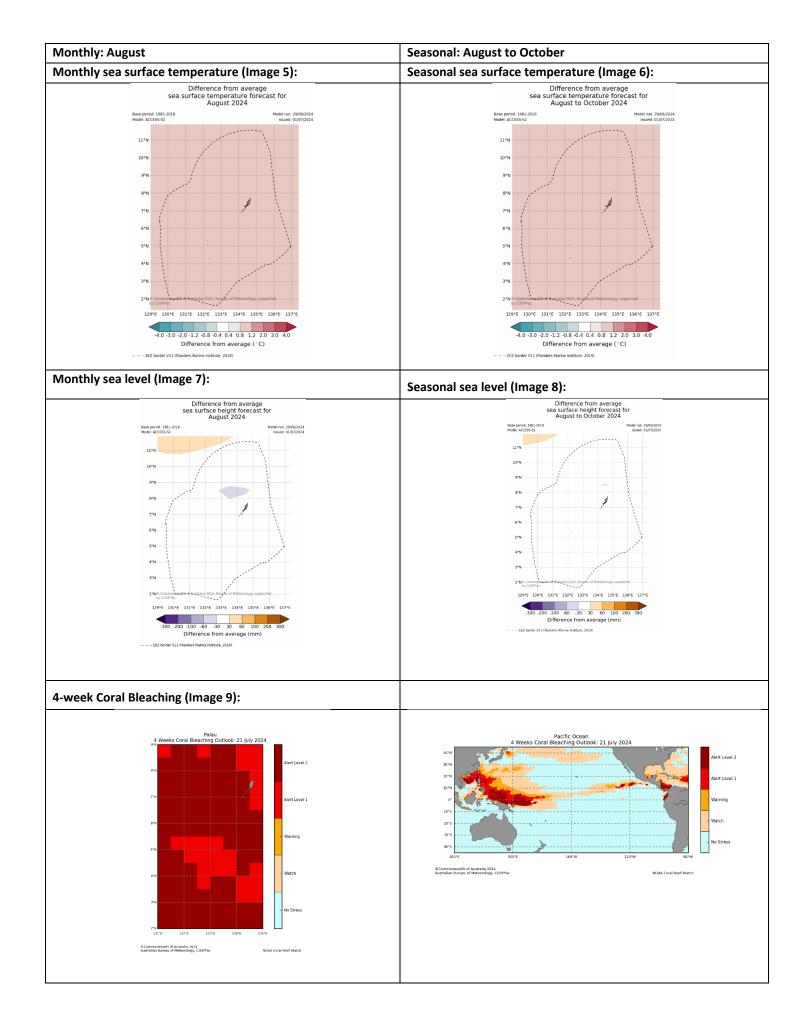


### Part 2: Recent Ocean Observation

#### Monthly/Three months: June 2024 and April to June 2024



### Part 2i. Monthly and Seasonal Outlooks for August and August to October 2024



### **Summary Statement**

#### Monthly and last three months: June 2024/April to June 2024 statement

The rainfall for June was normal over Koror and majority of the country. For the past three months, rainfall was below normal over Koror and majority of the country.

### Part 1i. Monthly and Seasonal Outlooks for August and August to October 2024

#### Monthly /Seasonal rainfall and temperature Outlook statements

The rainfall for August and August to October is very likely to be above normal over Koror and the entire country.

Maximum and minimum temperatures during August and averaged over August to October are very likely to be above normal over Palau.

### Part 2: Recent Ocean summary statement

#### Monthly and last three months: June 2024/April to June 2024

June and averaged over April to June, ocean temperatures around majority of Palau were 1.0 to 1.5°C above normal and 0.5 to 1.0°C above normal, respectively.

June sea levels were 250mm to 300mm above normal around the main islands and 100mm to 150mm above normal over the southwest islands.

There is a coral bleaching 'Alert Level 1' for Koror, Peleliu, Angaur and Sonsorol.

### Part 2i. Monthly and Seasonal Outlooks for August and August to October 2024

#### **Ocean Variable statement**

Ocean temperatures around Palau for August and averaged over August to October are predicted to be 0.8 to 1.2°C above normal.

Sea levels around Palau for August and averaged over August to October are predicted to be near-normal.

The 4-week coral bleaching outlook shows 'Alert Level 2 and 1' for Palau.

#### **IN BRIEF for Teleconference**

- Rainfall was above normal for June and below normal for April to June.
- The rainfall outlook generally indicates above normal most likely in August and over August to October.
- SSTs were above normal for June and averaged over April to June. The outlook shows above normal SSTS for the next one and three months.
- Sea-surface heights (SSHs) were above normal for June. Near-normal sea surface heights are predicted for August and August to October.
- There is a coral bleaching 'Alert Level 1' for Koror, Peleliu, Angaur and Sonsorol. Coral bleaching outlook predicts 'Alert Level 2 and 1' for Palau.

# **TABLE 3:** Stakeholder Engagement- Evaluations of how effective NMS engage with stakeholders

Product	Date: June 2024	Stakeholder	Total Number of Participants	Number of Male	Number of Female	Comments (If there are comments from you Stakeholders)
Bulletin: Palau Ocean Bulletin	3	WSO Palau and social media platform	16+	11+	5+	Note: Bulletin created by Ocean Officer, Maylene Joshua Post Impressions: 432 Post Reach: 407 Engagement: 9 Like: 3
Climate and Ocean Services virtual meeting	3	WSO Palau, UNEP Local Project Management Unit (PMU), Director of Koror State Rangers, UNEP Communications Consultant	4	0	4	
Sector Workshop on Developing Climate Sector Action and Communication Plan (CSACP) for Palau	4-5	WSO Palau, UNEP CISPac5 Consultant and Local PMU, Disaster Risk Reduction, Agriculture, Fisheries, Water, Health and Tourism Sectors.	41+	20+	21+	Post Impressions: 886 Post Reach: 840 Engagement: 86 Likes: 11 Heart: 2 Share: 1
Bulletin: PICASO JJA Rainfall Outlook with Rainfall Probability% with APCC ENSO Status, Outlook and History	6	WSO Palau and social media platform	15+	10+	5+	Post Impressions: 699 Post Reach: 601 Engagement: 16 Like: 1, Heart: 1, Shares: 7
Data Infographic for Monthly Rainfall and Temperature statistics	6	WSO Palau and social media platform	23+	16+	7+	Post Impressions: 905 Post Reach: 685 Engagement: 13 Like: 2, Shares: 5
Palau's Island Climate Update	6	WSO Palau and social media platform	18+	11+	7+	Post Impressions: 867 Post Reach: 710 Engagement: 26

·		1		· · ·		
						Like: 4 Heart: 1 Shares: 8 "Awesome work Kikuko Mochimaru."
EAR Watch	11	WSO Palau and social media platform	16+	12+	4+	Post Impressions: 723 Post Reach: 621 Engagement: 12 Likes: 3 Shares: 5
Climate Summary and May 2024 Statistics	13	WSO Palau and social media platform	17+	11+	6+	Post Impressions: 587 Post Reach: 525 Engagement: 15 Like: 4 Shares: 2
Bulletin: PEAC Outlook for June to Aug 2024 including NMME Rainfall, Ocean Temperatures, and SSTs Outlook for June and June to Aug 2024	13	WSO Palau and social media platform	14+	10+	4+	Post Impressions: 588 Post Reach: 517 Engagement: 13 Like: 1, Shares: 3
PEAC Conference Call	14	WSO and WFOs in the Pacific, PEAC, NOAA Regional Climate Services (Hawaii and US), US Drought Monitor	17	13	4	
Sharing: Hawaii and US Pacific Islands Regional Climate Summary 1st Quarter 2024	18	WSO Palau and social media platform	16+	10+	6+	Post Impressions: 578 Post Reach: 499 Engagement: 10 Like: 3 Shares: 2
Tailored OCOF 201 for Social Media	21	WSO Palau and social media platform	15+	11+	4+	Post Impressions: 556 Post Reach: 502 Engagement: 13 Like: 2 Shares: 3
Bulletin : Palau Climate and Ocean Summary and Outlook	21	WSO Palau and social media platform	14+	10+	4+	Post Impressions: 449 Post Reach: 400

						Engagement: 6 Like: 1 Shares: 3
Climate Services Market Assessment Field Mission meeting	28	WSO Palau and UNEP Consultant	3	1	2	
Total			229+	146+	83+	Plus sign= additional viewers on social media